

BXHHS and BXRH Series High temperature metal bellows seals



Experience In Motion



BXHHS and BXRH seals provide sealing capability at extreme temperatures in challenging refinery and petrochemical services. When pumping services push beyond temperature limits of elastomers, BXHHS and BXRH seals offer reliable sealing in both single and dual seal configurations.



Go beyond elastomer limits

BXHHS and BXRH seals are loaded with features to handle high and low temperatures beyond where traditional O-ring seals can go. Flexible graphite secondary seals offer universal chemical compatibility at all temperatures between -73 and 427°C (-100 to 800°F). The unique fully nesting ripple bellows geometry with wide span convolutions assures low motion stress and lower spring rates even with thick 0.2 mm (0.008 inch) diaphragms. The advanced design of the bellows flange allows for a wide cross-section that stabilizes the thermal rotation of the seal face to maintain full face lubrication at high temperature. The mating seal face is securely seated on a graphite gasket to encourage heat transfer away from the seal face running surface while also enhancing face flatness at high temperatures.

BXHHS seals offer a rotating bellows that acts to clear convolutions and prevent accumulation of debris. The BXRH seals offer a stationary bellows that provides high speed capability and tolerates out-of-square misalignment of the pump shaft to seal chamber face that can occur as the pump grows thermally.



Unique fully nesting ripple bellows geometry

Applications

Distillation tower bottoms	Cryogenics
Heat transfer fluids	Asphalt
Fluid cat cracker slurry	Bitumen
Hot hydrocarbons	Gas oil

Additional Options

Available multi-port flush distributes flush fluid evenly around the seal faces for uniform cooling.

Circulating device integrated into the dual seal cartridge circulates barrier fluid to keep the seal faces cool. A circulating device is also available on single seals with Plan 23.

Available fixed, floating, and segmented throttle bushings provide increasing levels of secondary leakage containment. GSDH dry running backup seals provide maximum secondary containment without the use of a barrier or buffer fluid.

Available Configurations

Arrangement 1 single seal (Common Piping Plans 11, 13, 23, 32, 62) BXHHS BXRH

Arrangement 2 unpressurized dual wet seal (Common Piping Plans 52, 55)

BXHHS/BXHHS BXRH/BXRH

Arrangement 2 unpressurized dual seal with dry running backup (Common Piping Plans 72, 75, 76) BXHHS/GSDH BXRH/GSDH

Arrangement 3 pressurized dual wet seal (Common Piping Plans 53A, 53B, 53C, 54) BXHHSB/BXHHS BXRH/BXRH

Handle shaft thermal expansion and corrosive fluids

The extra-long Alloy 718 bellows core is 60% longer than traditional bellows seals which allows for more axial travel and a more consistent spring load over a wide range of temperatures. Alloy 718 offers enhanced corrosion resistance over typical bellows alloys to handle fluids that become aggressive at high temperatures

Avoid hang up

Absence of springs and dynamic elastomers reduces clogging vulnerabilities

Withstand high temperature hydrocarbon coking

Available anti-coke device on atmospheric side of seal directs a cleansing steam quench to atmospheric side of bellows and seal faces

Materials of Construction

Metal Components	316 Stainless Steel
Metal Bellows	Alloy 718
Seal Faces	Carbon, Silicon Carbide
Gaskets	Flexible Graphite

Operating Parameters

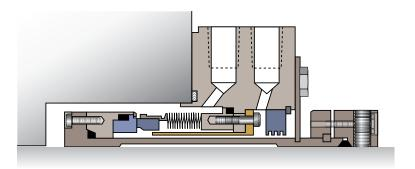
Pressure	up to 20.7 bar (300 psi)
Temperature	-73 to 427°C (-100 to 800°F)
Speed	up to 23 m/s (75 fps) BXHHS up to 46 m/s (150 fps) BXRH
Shaft Sizes	21.8 to 128.9 mm (0.857 to 5.073 inch)

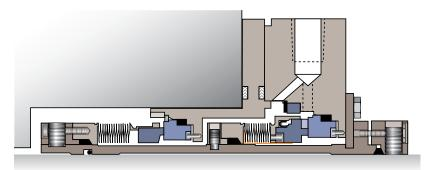


A hinged seal face flange and a full length shrink fit assures thermal expansion has minimal impact on seal face flatnes

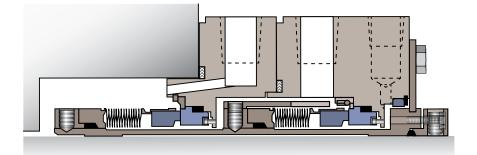


Arrangement 1 BXRH seal with anti-coke device is an industry standard single seal





Arrangement 2 BXHHS/GSDH seal provides best leakage containment without a liquid buffer/barrier fluid



Arrangement 3 BXHHSB/BXHHS seal provides zero emissions sealing

FSD111eng A4 REV 05-14 Printed in USA

To find your local Flowserve representative

and find out more about Flowserve Corporation,

visit www.flowserve.com

Flowserve Corporation has established industry leadership in the design and manufacture of its products. When properly selected, this Flowserve product is designed to perform its intended function safely during its useful life. However, the purchaser or user of Flowserve products should be aware that Flowserve products might be used in numerous applications under a wide variety of industrial service conditions. Although Flowserve can provide general guidelines, it cannot provide specific data and warnings for all possible applications. The purchaser/user must therefore assume the ultimate responsibility for the proper sizing and selection, installation, operation, and maintenance of Flowserve products. The purchaser/user should read and understand the Installation Instructions included with the product, and train its employees and contractors in the safe use of Flowserve products in connection with the specific application.

While the information and specifications contained in this literature are believed to be accurate, they are supplied for informative purposes only and should not be considered certified or as a guarantee of salisfactory results by reliance theretory. Nothing contained herein is to be construed as a warranty or guarantee, express or implied, regarding any matter with respect to this product. Because Flowserve is continually improving and upgrading its product design, the specifications, dimensions and information contained herein are subject to change without notice. Should any guestion arise concerning these provisions, the purchaser/user should contact Flowserve Corporation at any one of its worldwide operations or offices.

© 2014 Flowserve Corporation

USA and Canada

Kalamazoo, Michigan USA Telephone: 1 269 381 2650 Telefax: 1 269 382 8726

Europe, Middle East, Africa

Roosendaal, The Netherlands Telephone: 31 165 581400 Telefax: 31 165 554590

Asia Pacific

Singapore Telephone: 65 6544 6800 Telefax: 65 6214 0541

Latin America

Mexico City Telephone: 52 55 5567 7170 Telefax: 52 55 5567 4224